

1/4" – 2" (DN 8 – 50) Jamesbury™ series 5H high-pressure screwed-end ball valves

The Jamesbury Value-Line[™] Series 5H ball valve is a screwed-end valve designed specifically for handling a wide range of fluids and gases at higher pressures. It incorporates a unique flexible-lip seat design to provide long-lasting tight shut-off at pressures to 4500 psi (310 bar) in sizes 1/4" – 1" (DN 8 – 25) and 3000 psi (206 bar) in sizes 1-1/4" – 2" (DN 32 – 50).

Features

Bubble-tight shut-off

- Bubble-tight shut-off exceeds ANSI/FCI 70-2 Class VI leakage.
- Time-tested Double-Seal[™] seat design uses a unique flexible-lip seat to seal against the ball and provide long-lasting shut-off in either direction.



Easy automation

- Rugged valve/actuator linkage supports up to 200 lb. (91 kg) loads in any direction without causing actuator misalignment and consequent stem-seal leakage.
- Advanced linkage design permits actuators to be mounted to installed valves without removing any body bolts.

Lockable handle

• A slide-lock lever handle is supplied on all manual Series 5H valves as standard equipment.

Variety of accessories available

• In addition to a locking lever handle supplied on all manual Series 5H valves as standard, accessory options include stem extensions and round handles.

Single source responsibility

• Valves, actuators, and accessories may be purchased completely mounted from one source.



Specifications

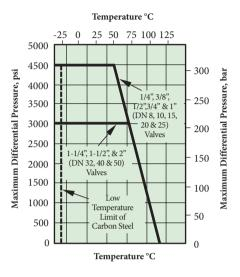
Flow data

The tables below provide flow coefficients of Series 5H valves. The Cv values represent the flow of water at +60°F through the valve in gallons per minute at a pressure drop of 1 psi. The metric equivalent, Kv, is the flow of water at 16°C through the valve in m3/hr at a pressure drop of 1 kg/cm. To convert Cv to Kv, multiply by 0.8569.

Valve size Inches	Valve size DN	Cv
1/4	8	6
3/8	10	10
1/2	15	13
3/4	20	44
1	25	44
1-1/4	32	46
1-1/2	40	95
2	50	111

Seat ratings

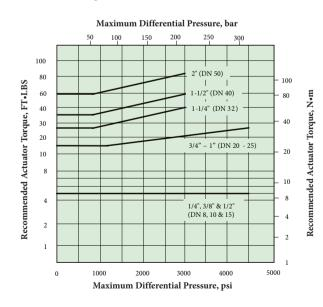
Seat ratings are based on differential pressure with the valve ball in the fully closed position. Valves in carbon steel are rated to -20° F (-29° C). Valves in 316 stainless steel are rated to -40° F (-40° C).



Series 5h seat rating

Torque data

This torque chart is to be used as a guide for actuator selection. Additional requirements may be imposed by media characteristics, trim and frequency of valve operation. For clean lubrication fluid service, required torque may be reduced by 20%. For difficult services such as slurries and semi-solids increase values by 50%. If in doubt, select the next larger actuator.



Body ratings

These are the maximum working pressure ratings for the valve body only. The seat ratings determine the practical pressure limitation in actual working pressure. The ratings are at -20° F to $+100^{\circ}$ F (-29° C to $+38^{\circ}$ C).

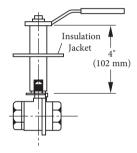
Valve size inches	Carbon Steel, 316 Stainless Steel Body Ratings – psi				
1/4 - 1	4500 psi Working pressure				
1-1/4 - 2	3000 psi Working pressure				
Valve size DN	Carbon Steel, 316 Stainless Steel Body Ratings – bar				
Valve size DN 8 – 25					

Stem extensions

A standard 4" (102 mm) stem extension is offered for 1/4" – 1-1/4" (DN 8 – 32) Series 5H

valves. Consult the factory for stem extensions on 1-1/2" & 2" (DN 40 & 50) valves.

Valve size Inches (DN)	Kit number
1/4" - 1/2" (DN 8 - 15)	SE-072
3/4" – 1-1/4" (DN 20 – 32)	SE-073

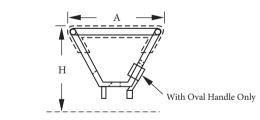


Optional handles

The Series 5H ball valves have

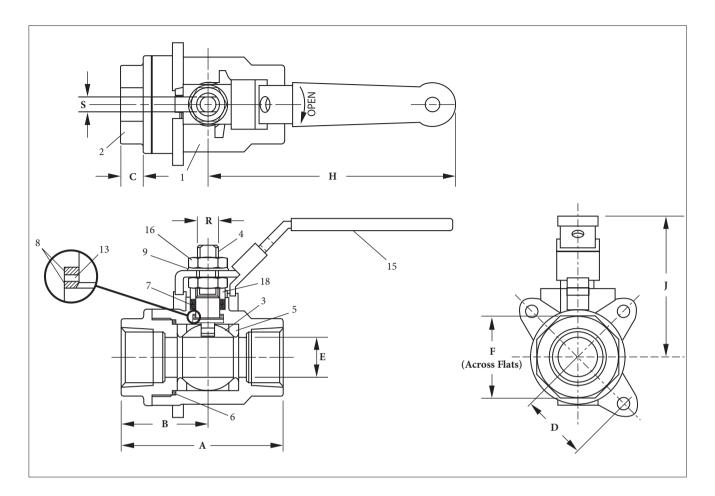
optional handles available: a round handle (non-locking), an oval handle, and an extra- long lever handle. To order handles separately, specify the following part number:

Handle type	1/4" - 1/2" (DN 8 - 15)	3/4" - 1-1/4" (DN 20 - 32)	1-1/2" - 2" (DN 40 - 50)
Round Handles	012-0785-22	012-0786-22	_
Lockable Oval Handles	012-0794-22	012-0795-22	_
12" Long Lockabl	012-0822-30		



Centerline of Valve

Valve size	handle di	Oval and round handle dimensions, inches		Valve size	handle di	id round mensions, im
inches	Α	Н		DN	A	Н
1/4 & 1/2	3.35	2.82		8 & 15	85	72
3/4	4.64	3.49		20	118	89
1	4.64	3.62		25	118	92
1-1/4	5.87	4.20		32	149	107



Valve size	Approximate dimensions – inches								Approx.		
Inches	A	В	С	D	E	F	Н	J	R	S	weight, lb
1/4	2.73	1.55	0.50	1.03	0.45	1.00	4.00	2.26	0.31	0.19	0.9
3/8	2.73	1.55	0.50	1.03	0.50	1.00	4.00	2.26	0.31	0.19	1.0
1/2	2.73	1.55	0.50	1.03	0.50	1.25	4.00	2.26	0.31	0.19	1.1
3/4	3.50	1.92	0.50	1.38	0.88	1.63	5.50	3.10	0.50	0.31	2.7
1	3.60	1.92	0.50	1.38	0.88	1.75	5.50	3.10	0.50	0.31	2.8
1-1/4	3.93	2.10	0.56	1.63	1.00	2.00	5.50	3.23	0.50	0.31	3.7
1-1/2	4.55	2.47	0.75	1.88	1.25	2.38	7.00†	3.93	0.63	0.38	5.0
2	4.94	2.66	0.75	2.12	1.50	2.88	7.00†	4.12	0.63	0.38	6.8

Valve size	Approximate dimensions – mm								Approx.		
DN	Α	В	С	D	E	F	Н	J	R	S	weight, kg
8	65	39	13	26	11	25	102	57	8	5	0.41
10	65	39	13	26	13	25	102	57	8	5	0.45
15	65	39	13	26	13	32	102	57	8	5	9.5
20	89	49	13	35	22	41	140	79	13	8	1.2
25	92	49	13	35	22	44	140	79	13	8	1.3
32	100	53	14	41	25	51	140	82	13	8	1.7
40	116	63	19	48	32	60	178†	100	16	10	2.3
50	126	67	19	54	38	73	178†	105	16	10	3.1

† Optional 12" (305 mm) handle available.

WARNING: As the use of the valve is application specific, a number of factors should be taken into account when selecting a valve for a given application. Therefore, some of the situations in which the valves are used are outside the scope of this manual. If you have any questions concerning the use, application, or compatibility of the valve with the intended service, contact Valmet for more information.

Bill of material and parts list

Part no.	Part name	Carbon Steel (22)	316 Stainless Steel (36)	
1	Body	Carbon steel	316 Stainless steel	
2	Body Cap	Carbon steel	316 Stainless steel	
3	Ball	316 Stair	less steel	
4	Stem	17-4PH Sta	ainless steel	
5	Seat	Acetal Homopolymer		
6	Body Seal	PT	FE	
7	Stem Seal	PT	FE	
8	Stem Bearing	Delrin	100 AF	
9	Shakeproof Washer	Carbon steel	304 Stainless steel	
13	Secondary Stem Seal	Graj	phite	
15	Handle	Carbon steel	304 Stainless steel	
16	Stem Nut	304 Stair	iless steel	
18	Compression Ring	304 Stair	less steel	

How to order

To specify a Series 5H high-pressure ball valve, simply make a selection from each of the boxes below.

	2		4		
2"	5H	_	22HB	RT	

Example: The example above is for a 2" (DN 50) series 5H high-pressure screwed-end ball valve constructed of carbon steel body, 316 stainless steel ball,17-4PH stainless steel stem, Acetal seats, and PTFE seals.

1		Size							
inches	1/4	3/8	1/2	3/4	1	1-1/4	1-1/2	2	
DN	8	10	15	20	25	32	40	50	

4	Body/Ball/Stem material
22HB	Carbon steel body/316 stainless steel ball/17-4PH stem
36HB	316 stainless steel body and ball/ 17-4PH stem

2	Valve style	3	Seat/Seal material
5H	High-pressure screwed-end ball valve	RT^1	Acetal Homopolymer seats/PTFE seals
			registered trademark of E.I. DuPont Co.

Special construction (optional)
Standard (no entry)

¹Not a self-relieving seat design

Subject to change without prior notice.

Neles, Neles Easyflow, Jamesbury, Stonel, Valvcon and Flowrox, and certain other trademarks, are either registered trademarks or trademarks of Valmet Oyj or its subsidiaries in the United States and/or in other countries. For more information www.neles.com/trademarks

Valmet Flow Control Oy Vanha Porvoontie 229, 01380 Vantaa, Finland. Tel. +358 10 417 5000. www.valmet.com/flowcontrol

