

Valvcon™ electric valve actuators Series LCU

Features

Valvcon LCU-Series electric actuator is a proven performer for on/off (open/close) valve and damper control. Combining low cost with an extremely high cycle life, LCU-Series actuators are a truly cost-effective, reliable solution to your simple valve actuation needs. Easy to install, with no ongoing maintenance required, LCU-Series actuators are ideally suited for OEM applications. They are designed to supply years of trouble-free actuation.

Efficient, consistent performance

LCU actuators are designed for valve applications that require single direction actuation – usually small ball valves two inches and under. A shaded-pole motor is used in 24, 115 or 230 volt AC applications.

The design of the LCU actuator makes it one of themost cost-effective units on the market today. Three units produce breakaway torque from 150 to 600 in-lbs. And because Valvcon™ electric actuators are reliable and inherently low maintenance units (compared with pneumatic alternatives), you'll realize long-term efficiencies beyond the initial low price.

Strength in design and engineering

Inside the LCU actuator, the simplicity of design provides greater accessibility and actually makes wiring installation easier. The hardened steel spur gear drive train is remarkably efficient, resulting in consistent performance and long life in on/off applications.

The LCU cover is manufactured from an extremely strong PVC composite material that is resistant to damage and ultraviolet radiation. The enclosure is weatherproof and features a standard ISO-5211 mounting configuration. The low-profile design and direct drive female output make the LCU perfect for applications within limited space environments. We also provide a full two year warranty on all mechanical components.



The future of valve actuation

Find out why we are looking toward the future by setting new performance standard in the electric valve actuator industry. We would like to become a part of your future. For more details, contact your local representative.

LCU standard features

Tropical heater/thermostat

The tropical heater and thermostat is a chassis-mount resistance heater which contacts the motor support plate. It is wired into the existing 12-position terminal block and is especially useful in humid environments and those that experience wide temperature swings in order to evaporate any condensation. The thermostat is pre-set to activate at 90°F, (32°C) and deactivate at 110°F, (43°C). The heaters draw approximately 15 watts at all voltages.

Female output

LCU-Series actuators are equipped with a 14mm female square output drive. The female drive allows for direct mounting to some valves (see dimensions for further information).

V202-1EN - 6/2023

Auxiliary limit switches

Two extra switches are supplied with all LCU-Series actuators to provide dry contacts. The switches are fully adjustable to trip at any position. They are often used for

position indication or to interlock other devices (such as in sequencing operations). The switches are single pole, double throw switches rated for 1/2 HP, 11 amps @ 250VAC, CSA certified.

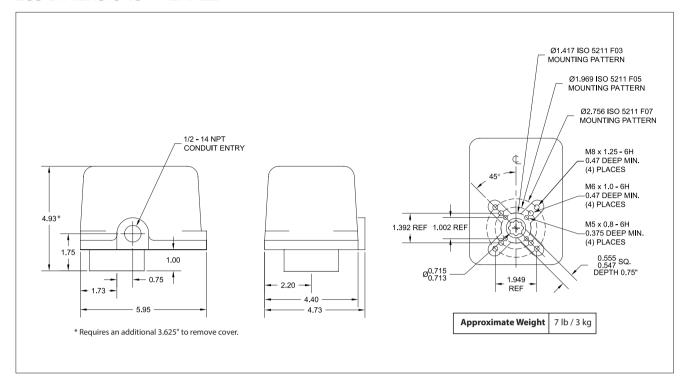
Specifications

				Speed	AMPS - Running			Approx.
Actuator model	Breakaway torque	Voltage	Duty cycle	seconds (90°)	24VAC	115VAC	230VAC	weight
LCU150	150 lb-in; 12 lb-ft; 17 Nm	24VAC		5	6.5	1.5	0.9	
LCU300	300 lb-in; 25 lb-ft; 34 Nm	115VAC or 230VAC	10	6	1.5	0.9		
LCU600	600 lb-in; 50 lb-ft; 68 Nm		21	5.5	1.5	0.9		
				AMPS - Running			7 lb / 3 kg	
					12VDC		24VDC	/10/3 Kg
LCU150	150 lb-in; 12 lb-ft; 17 Nm	12VDC or 24VDC	or 80%	6	2.0		1.0	
LCU300	300 lb-in; 25 lb-ft; 34 Nm			6	2.0		1.0	
LCU600	600 lb-in; 50 lb-ft; 68 Nm			15	2.0		1.9	

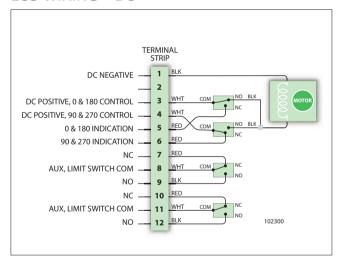
LCU features:	Temperature limits:			
Tropical Heater/Thermostat;	(all models)	40°F/-40°C to 150°F/66°C (max.)	Output Shaft:	Female
Female Output; Two Additional Limit Switches	Lubrication:	Permanently lubricated gear train and bearings	Cover:	Composite, PVC
	Conduit Connection:	1/2" - 14 NPT	Base:	Diecast Zinc alloy
	Declutchable Override:	Standard	Enclosure:	Designed for NEMA 4/4X
			Finish:	Powder coated epoxy

2 V202-1EN - 6/2023

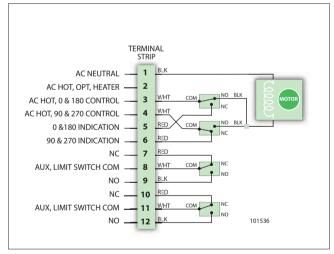
LCU DIMENSIONS - FEMALE



LCU WIRING - DC



LCU WIRING - AC



3

V202-1EN - 6/2023

WARNING: As the use of the actuator is application specific, a number of factors should be taken into account when selecting an actuator for a given application. Therefore, some of the applications in which the actuators are used are outside the scope of this document. If you have questions concerning the use, application or compatibility of the actuator with the intended service, contact Valmet for more information.

How to order - LCU-series electric actuators

Example:

Sample model code: LCU600LS230AC

1	2	
LCU	600L	S230AC

1	Series
LCU	LCU
2	Torque
150L	150 lb-in 12 lb-ft; 17 Nm
300L	300 lb-in 25 lb-ft; 34 Nm
600L	600 lb-in 50 lb-ft; 68 Nm

3	Operating voltage
S115AC	115VAC
S230AC	230VAC
S24AC	24VAC
S12DC	12VDC
S24DC	24VDC

- 1. All LCU-Series actuators include two auxiliary switches, and a tropical heater/thermostat; these features are not "coded" in the model.
- 2. All LCU-Series actuators include a 14mm female double square output.

Committed to customer service, quality & support

Committed to customer service

Valmet worldwide web site: www.valmet.com/flowcontrol/ valve-automation/actuators/valvcon-electric-actuators/, provides 24 hour a day access to all technical support materialfrom sales brochures to instruction manuals to installation and troubleshooting tips. For local support, our network of trained stocking distributors/representatives are industry leading experts in valve automation. Contact the Valvcon™ product web site to locate the nearest stocking distributor/representative.

Timely technical support

Our Product Support is on call to answer your engineering or application questions, and to quickly repair or upgrade your actuators. These highly trained support engineers offer a broad range of expertise, with the combined experience to assist specifying engineers and contractors with information on feasibility and special applications.

A tradition of quality

We are dedicated to producing superior-quality products that are second to none. Our development laboratory and manufacturing facilities exemplify our total commitment to producing quality

Subject to change without prior notice.

Neles, Neles Easyflow, Jamesbury, Stonel, Valvcon and Flowrox, and certain other trademarks, are either registered trademarks or trademarks of Valmet Oyi or its subsidiaries in the United States and/or in other countries.

Valmet Flow Control Oy

Vanha Porvoontie 229, 01380 Vantaa, Finland. Tel. +358 10 417 5000. www.valmet.com/flowcontrol

